

## Vision Sensor

- Configure in minutes with or without a PC
- Perform more inspections with fewer devices
- All-in-one solution with sensor, lens, and light



# ivu Series



# The simplicity of a photoelectric sensor and the intelligence of a smart camera

All-inclusive vision sensor with lens, light, I/O and touch screen programming

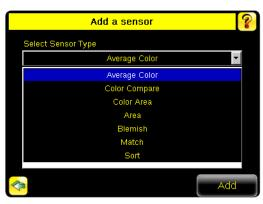




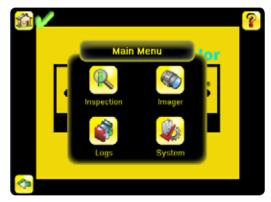
# Simple setup from anywhere



Ability to change parameters on the fly saves valuable time without needing to stop and restart the inspection



Application flexibility with the ability to add up to nine sensors per inspection and 30 inspections per iVu



Quickly set up your inspection with intuitive menus

### Real time feedback to determine the mode of failure for an application














Used to monitor parts for color or color variations in addition to type, size, orientation or position

#### Average Color

Reports the average color of a part

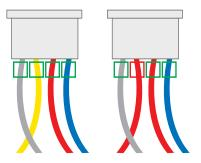
- Monitor ink color changes over time
- Provide color information for part sorting
- Verify trim pieces in automotive assembly



#### Color Area

Verifies a feature, or multiple features, are the correct color and present on a part

- Verify a wire placement and color
- Label verification based on color
- Verify the color and correct number of bottles in a case



#### Color Compare

Verify that a part matches its reference color

- Confirm label color on a package
- Verify color of a bottle cap
- Check stain color on wood





Used to monitor parts for type, size, orientation or position



Wingst State 1714

#### Match

Verifies a pattern, shape or orientation is correct

• Verifies orientation and that the correct label is applied

Motolght Black 9714

- Weld nut orientation inspection
- Validate shape of parts



#### Area

Verifies a feature, or multiple features, are present on a part

- Blister pack inspection
- Count holes on a stamped part
- Verify complete assembly of a filter



#### Blemish

Finds areas of high contrast in the image

- Detect foreign material on a web
- Confirm presence of text on a container
- Verify safety seal on a cap



#### Sort

Recognizes and sorts different patterns of parts

- Identify and sort parts on a production line
- Confirm the correct parts are in a medical kit





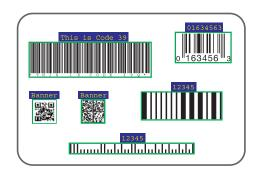
Barcode reading capabilities for traceability applications

#### 2D Bar Codes

- Data Matrix (ECC200)
- QR & Micro QR

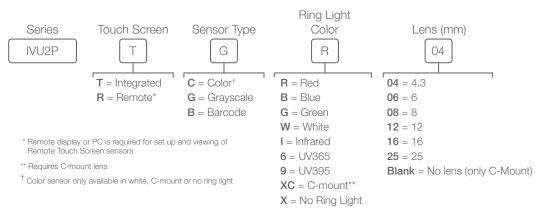
#### 1D Bar Codes

- Code 128
- Code 39
- Code 93
- Codabar
- DataBar
- Interleaved 2 of 5
- EAN-13 (UPC-A)
- EAN-8
- UPC-E
- IMB
- PDF417
- Postnet
- Pharmacode





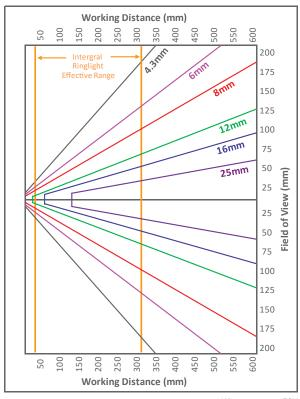
# Build Your iVu





Banner Vision Manager makes it quick and easy to setup any iVu Series vision sensor. It features an intuitive operating environment that users of all experience levels can easily navigate. Go to www.bannerengineering.com/vision-manager

#### iVu Lens Chart



\* When set to max FOV

#### Lenses

Additional interchangeable lenses available for application flexibility



Description	Model
4.3 mm	LMF04
6 mm	LMF06
8 mm	LMF08
12 mm	LMF12
16 mm	LMF16
25 mm	LMF25

## Filter Kits† Optional accessory used to create additional contrast

•

Description	Model
Red	FLTMR2
Blue	FLTMB
Green	FLTMG
Infrared	FLTMI*

<sup>\*</sup> Infrared pass filters are preinstalled on infrared ring light models.

# C-Mount Standard Lenses Required accessory for C-Mount sensor



Description	Model
4 mm	LCF04
8 mm	LCF08
12 mm	LCF12
16 mm	LCF16
25 mm	LCF25R
50 mm	LCF50L2R
75 mm	LCF75LR

## C-Mount Lens Covers Provides IP67 rating for C-Mount sensor



Description	Model
50 mm	IVUSLC50-P
75 mm	IVUSLC75-P

#### Cordsets



M12/Euro-Style with Shield

Straight connector models listed; for right-angle, add RA to the end of the model number (example, MQDC2S-1206RA)

12-Pin MQDC2S-1206 2 m (6.5') MQDC2S-1215 5 m (15') MQDC2S-1230 9 m (30') MQDC2S-1250 15 m (50') Ethernet Required for Ethernet communications

RJ45 to 4-Pin Pico QD 2 m (6.5')
| VUC-E-415 | 5 m (15')

4. IVUC-E-406

IVUC-E-430

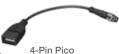
9 m (30')

IVUC-E-450 12 m (50') IVUC-E-475 23 m (75')

USB

Used to update firmware and access sensor files

Straight connector models listed



PSG-4M-4005-USB

0.15 m (0.5') PSG-4M-401-USB 0.3 m (1') PSG-4M-403-USB

**PSG-4M-410-USB** 3 m (10')

0.9 m (3')

Machine Mountable Remote Display
Required for use of RDM35 remote display

Double-ended M12 Euro Style Straight connector models listed; for rightangle, add RA to the end of the model number (example, IVURDM-QD-803RA) 8-Pin IVURDM-QD-803 1 m (3') IVURDM-QD-806 2 m (6') IVURDM-QD-815 5 m (15') IVURDM-QD-830

9 m (30')

16 m (50')

IVURDM-QD-850

**Brackets** 



SMBIVURAL Stainless steel left mount right-angle bracket



SMBIVURAR Stainless steel right mount right-angle bracket



SMBIVUU Stainless steel U-shaped swivel bracket



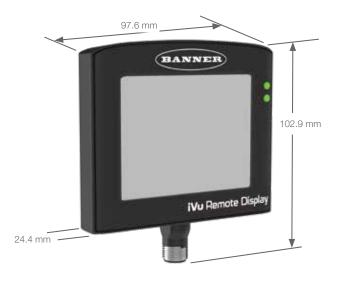
SMBRDM35

Docking station for machine mountable remote display



<sup>&</sup>lt;sup>†</sup> Filter kits include 1 color and two sizes of filter holders.





## Specifications

Power Requirements	Voltage: 10 to 30 V dc Current: 1 A maximum (exclusive of I/O load)	
Connections	USB 2.0 Host: 4-pin Pico (M8) female connector Ethernet: 4-pin Pico (M8) male connector Power: 12-pin (M12) Euro male connector	
Communications	Ethernet (10/100 Mbps), Serial RS-232	
Ethernet Protocols	EtherNet/IP™, Modbus/TCP, PROFINET®	
Output Configuration	3 software selectable NPN or PNP, Strobe Out	
Output Rating	150 mA	
External Stobe Output	+5 V dc	
Acquisition	60 fps (frames per second)	
Exposure Time	0.1 ms to 1.049 s	
Imager	1/3 inch CMOS 752 × 480 pixels; adjustable Field of View (FOV)	
Lens Mount	Micro Video Lens models: M12 x 1 mm thread C-Mount models: Standard C-mount	
Construction	Housing: Black PBT Back Cover: Die-cast zinc Window: Acrylic	
Environmental Rating	IEC IP67; C-mount models require lens cover	
Operating Conditions	Integrated models: 0 to +45 °C (+32 to +113 °F) Remote models: 0 to +40 °C (+32 to +104 °F)	
PC Requirements	Microsoft Windows version 7,8 or 10	
Vision Sensor Capabilities	iVu iVu BCR iVu Color  Match 1D codes Average Color Area 2D codes Color Compare Blemish Color Area Sort Match (grayscale only) Area (grayscale only) Blemish (grayscale only) Sort (grayscale only)	
Certifications	CE CULUS EtherNet/IP	







This product includes software developed by the University of California, Berkeley and its contributors



